

# ST. EDWARD **EAGLES**



**2024 GAME NOTES** 

29 PLAYOFF APPEARANCES 13 REGIONAL TITLES 13X STATE SEMI-FINALIST STATE CHAMPS 2010, 2014, 2015, 2018, 2021, 2022, 2023

#### 2024 SCHEDULE / RESULTS



Aug. 23, 7:00 p.m. @ Pickerington North Panther Stadium

W 28-0 1



Aug 31, 2:00 p.m. St. Joseph's Prep (Pa.) First Federal Lakewood Stadium W 35-21

Sept. 7, 1:00 p.m. Boyle County (Ky.) L 38-21 First Federal Lakewood Stadium



Sept. 14, 2:00 p.m. Cincinnati Elder W 24-17

First Federal Lakewood Stadium



Sept. 20, 7:00 p.m. Massillon First Federal Lakewood Stadium

L 31-21



Sept. 26, 7:00 p.m. Glenville BW Tressel Field at George Finnie Stadium



Oct. 4, 7:00 p.m. @ St. Ignatius BW Tressel Field at George Finnie Stadium



Oct. 12, 2:00 p.m. Football North (Canada) First Federal Lakewood Stadium



Oct. 19, 4:00 p.m. @ Cincinnati Moeller West Claremont Stadium

Oct. 26, 2:00 p.m. Akron Hoban First Federal Lakewood Stadium



#### WE ARE ST. ED'S

When referencing St. Edward Athletics, PLEASE USE ST. EDWARD OR ST. ED'S. Please refrain from using St. Edwards.

#### St. Edward Eagles

Vs **Glenville Tarblooders** 



- 2024 RECORD 3-2
- 2023 RECORD 15-1 **OHSAA D1 State Champions**
- 2022 RECORD 15-1 **OHSAA D1 State Champions**
- 2024 Rankings Cleveland.Com State #3 (D1) **Maxpreps** # 32 **HSFBA** # 24
- Last game: Lost to Massillon 31-21
- Streak lost 1

- 2024 Record 3-2
- 2023 Record 13-3 OHSAA D4 State Champions
- 2022 Record 15-0 **OHSAA D4 State Champions**
- 2024 Rankings Cleveland.Com State #1 (D4) Maxpreps # NA **HSFBA** # 230
- Last Game: Beat East Tech 41-0
- Streak Won 2

#### **MATCHUP/HISTORY**

Its been seven seasons since the two team met in a regular season game.

2017 was the last time both teams played, which was won by St. Ed's 41-6

The Eagles have won nine straight against the Tarblooders and leads the overall series with an 14-2 mark that dates back to 1962.

The Eagles are 2-1 against Glenville in post season play. The last playoff meeting between the two schools was in 2010. The year St. Ed's captured their first football state title.

### **GAME INFORMATION**

Date .....Thur. Sept 26 Kickoff Time......7:10 P.M.

Location...Tressel Field at Finnie Stadium, Berea

Surface.....Field Turf

Internet ... Video

www.stedwardeagles.com **Eagles Sports Network/** Fan VU

Adam Mendoza (Play-by-Play) Larry Wolf (Analyst)

TV: Rock Entertainment Sports Network Ch. 22. (Live)



29 PLAYOFF APPEARANCES 13 REGIONAL TITLES 13X STATE SEMI-FINALIST STATE CHAMPS 2010, 2014, 2015, 2018, 2021, 2022, 2023

#### **Coaching Match-Ups**

St. Edward High School Tom Lombardo (10th Yr.) State Champs 2015, 2018, 2021, 2022, 2023 2001 State Champs Lake Catholic



THE LOMBARDO FILE			
YEAR	REG SEASON	PLAYOFFS	TOTAL
1999	8-2	0-1	8-3
2000	7-3	0-1	7-4
2001*	8-2	5-0	13-2
Lake Catholic	23-7	5-2	28-9
2007	6-4	N/A	6-4
2008	9-1	2-1	11-2
2009	6-4	0-1	6-5
2010	4-6	N/A	4-6
2011	6-4	0-1	6-5
2012	7-3	N/A	7-3
2013	10-0	3-1	13-1
2014	8-2	0-1	8-3
Highland	56-24	5-5	61-29
2015	9-1	5-0	14-1
2016	7-2	2-1	9-3
2017	9-1	1-1	10-2
2018	6-3	5-0	11-3
2019	9-1	2-1	11-2
2020	5-1	1-1	6-2
2021	9-1	6-0	15-1
2022	9-1	6-0	15-1
2023	9-1	6-0	15-1
2024	3-2	0-0	3-2
St. Edward	75-14	34-4	109-18
TOTAL	154-45	44-11	198-56

#### Tale of the Tape

St. Edward	2024	Glenville
3-2	Record	3-2
25.8	Points Avg.	21.2
294.8	Total Offense Avg.	Unavailable
139.0	Rushing Avg.	Unavailable
155.8	Passing Avg.	Unavailable
21.4	Points Against Avg.	7.4
263.2	Total Defense Avg.	Unavailable
114.2	Rush Defense Avg.	Unavailable
149.0	Pass Defense Avg.	Unavailable

#### **Series History**

SERIES HISTORY: St. Edward leads 14-2

1962 St. Edward 20 Glenville 16 1963 St. Edward 26 Glenville 0 1988 Glenville 12 St. Edward 7

1989 St. Edward 16 Glenville 0 1990 St. Edward 17 Glenville 14 1991 St. Edward 42 Glenville 7 2004 Glenville 32 St. Edward 7

(Regional Semi-Final)

2005 St. Edward 17 Glenville 7 (Regional Final)

2010 St. Edward 42 Glenville 22 (Regional Semi-Final)

2011 St. Edward 17 Glenville 14 2012 St. Edward 42 Glenville 14

2013 St. Edward 42 Glenville 24 2014 St. Edward 47 Glenville 27

2015 St. Edward 52 Glenville 20

2016 St. Edward 41 Glenville 0

2017 St. Edward 41 Glenville 6

#### Glenville Tarblooders

Tedd Ginn Sr (27th Yr.)

Record at Glenville 256-64 Record Vs St. Edward 1-10

2 State Championships



29 PLAYOFF APPEARANCES 13 REGIONAL TITLES 13X STATE SEMI-FINALIST STATE CHAMPS 2010, 2014, 2015, 2018, 2021, 2022, 2023

#### **Media Requests**

Updated football game notes are available in PDF format atwww.Stedwardeagles.com. To receive the notes via e-mail, contact Adam Mendoza at Amendoza@sehs.net

CREDENTIALS: All members of the media wishing to cover games in a working capacity must seek appropriate press or photo/video passes in advance. Requests should be made at least one week in advance of game day on **Stedwardeagles.com**. They will be left at the will-call window at First Federal Lakewood Stadium.

All interviews with players and coaches must be coordinated through the Athletic Dept. Media members should call at least one day in advance for interviews.

#### **Opponent at a Glance**

8/23	Α	Upper Arlington (4-1)	W	6-0
8/30	Α	Olentangy Liberty (4-1)	L	13-24
9/6	Α	Avon (5-0)	L	12-13
9/13	Α	John Hay (2-3)	W	34-0
9/20	Н	East Technical (0-3)	W	48-0
9/26	Α	St Edward (3-2)		
10/4	Α	Rhodes (3-2)		
10/11	Α	Archbishop Hoban (4-1)		
10/18	Н	John Marshall (1-4)		



10/25 A John F Kennedy (1-3)







#### 2024 Ohio AP Poll D1

1	Mentor (5) (4-0)	114
2	Cincinnati Winton Woods (5) (4-0)	105
3	Lakewood St. Edward (3) (3-1)	92
4	Grove City (4-0)	63
(tie)	Cincinnati Moeller (3-1)	63
6	Perrysburg (4-0)	56
7	West Chester Lakota West (3-1)	49
8	Middletown (4-0)	38
9	Powell Olentangy Liberty (3-1)	36
10	Cincinnati Elder (3-1)	29



All of the Eagles Football games will be streamed over the Internet once again this season at StEdwardEagles.com.

St. Ed's has partnered with Fan Vu and Rock Entertainment Sports Network for games on TV and the internet this season.

Adam Mendoza is back for his 18th season as the "Voice of The Eagles" he will be joined in the booth this season by former Columbus area high school and college coach Larry Wolf



29 PLAYOFF APPEARANCES 13 REGIONAL TITLES 13X STATE SEMI-FINALIST STATE CHAMPS 2010, 2014, 2015, 2018, 2021, 2022, 2023

**GAME PREVIEW**: St. Edward gets its fourth defending state champion in weeks, Glenville, six D-IV state champs, to face Eagles in Berea, defensive ends. They have some guys interiorly at the de-Eagles looking for more consistency

By Norm Weber

LAKEWOOD – Another state champion team awaits St. Ed- goal attempt. ward football, the fourth in six weeks, when the Eagles take on Glenville at 7 pm Thursday on Tressel Field inside the George Finnie Stadium at Baldwin Wallace University.

champion, is 1-2 against state champion teams so far this season.

in numbers, but the football program has not. Division IV suits the Tarblooders well considering they have won backto-back state championships.

Glenville has a strong defense led by linebacker Sincere Johnson, and in fact their entire linebacker corps plays tough football.

Edward Head Coach Tom Lombardo.

The Eagles scrimmaged the Tarblooders in October and won.

do said. "They are a much improved team from where they moved it to Thursday." were in the scrimmage."

Combine that with the tradition they have had all along with Ted Ginn, Sr. as the head coach and they become challenging against bigger schools including Avon, Liberty and Upper Arlington, the latter of which they beat.

"The running back returns from last year when he was a safety," Coach Lombardo said. "They have a good secondary and a strong offensive line. They are up-and-coming. They are definitely going to make some noise. They make the playoffs every year."

The Eagles' offense sputtered a little in the last game especially on fourth-down plays.

"They are solid (on defense)," Coach said. "Their defensive line is physical. "They get off the ball and have some solid fensive tackle position. The other linebacker is excellent, too. He mirrors Sincere Johnson much so that it is hard to them apart." Fourth down was not friendly to the Eagles this past week. They turned the ball over on downs three times including fourth-and-one plays. They had a botched punt and field-

"Obviously, getting those yards on fourth-down plays was a failure," the coach said. "The thing is consistency. It's funny. This week we couldn't get two yards when we needed it. In St. Ed's (3-2), the three-time defending big-school state week four we had over 240 yards rushing. This week we ran it for 60 or 70 yards. We're capable; we are just not consistent. We have to find what we need to do, but once we find the consistency, we will improve quickly. It's really more instead of consistence." spurts Glenville, once a formidable Division I program, has shrunk While the running game isn't what it was in week four, the passing game was consistent in week five.

> Thomas Csanyi threw for 251 yards including three touchdowns.

"Thomas played a really good game; he was efficient the whole game, which was really good," Lombardo said. "He had the numbers and the receivers caught some good "They are an excellent team that is very athletic," said St. passes. Luke Hess made some good catches. The linemen protected him well. We did improve on that. If we put it all together, that's what we are looking for. We are learning on the job, per se."

The Glenville game was originally scheduled for Saturday inside First Federal Lakewood Stadium, but a band concert "Their quarterback is up-and-coming," Coach Tom Lombar- pushed it to Finnie and on Saturday, and then a TV deal

> "Rock Entertainment wanted to do something special and add to what they do, which is Friday nights and Saturdays," Coach Lombardo said. "We'll get more students to the game than we would not normally would have had. I think it is a good idea. It's fun playing at night. I think it will be cool."

	SEHS	PN
1st Downs	20	6
Total Yards	345	145
Passing: Comp-Att-Int-TD	11-22-4-3	6-18-0-0
Passing Net: Yards	188	81
Rushing: Att-Yds	41-157	25-64
Fumbles / Lost	0/0	0/0
Sacks - TFLS	2 - 3	0 - 0
Penalty - Yards	7 - 55	8 - 70
3rd Down Conversions	5 / 12	2 / 12
Punts: Nbr-Yds-Long-Avg	2-79-40-39.5	10-255-40-25.5
Average Drive Start	42.2	22.0
Time of Possession	27:35	20:25

	SEHS	SJP
1st Downs	12	17
Total Yards	250	326
Passing: Comp-Att-Int-TD	10-21-0-2	15-40-1-2
Passing Net: Yards	147	231
Rushing: Att-Yds	34-103	25-95
Fumbles / Lost	0/0	3/2
Sacks - TFLS	6 - 13	2 - 3
Penalty - Yards	6 - 67	14 - 96
3rd Down Conversions	6 / 14	8 / 16
Punts: Nbr-Yds-Long-Avg	4-90-28-22.5	5-133-39-26.6
Average Drive Start	41.3	31.3
Time of Possession	24:08	23:52

SEHS	BC
18	22
230 10-17-2-1	397 13-18-0-2
91	199
	41-198 0 / 0
1 - 1	1 - 3
·	9 - 80 8 / 13
1-30-30-30	0-0-0
36.4 17:34	43.3 30:26
	18 230 10-17-2-1 91 31-139 0 / 0 1 - 1 2 - 20 5 / 9 1-30-30-30

	SEHS	EHS
1st Downs	22	10
Total Yards	346	100
Passing: Comp-Att-Int-TD	10-15-2-0	13-26-2-1
Passing Net: Yards	102	122
Rushing: Att-Yds	54-244	1122
Fumbles / Lost	0/0	0/0
Sacks - TFLS	5 - 6	1 - 3
Penalty - Yards	7 - 89	3 - 40
3rd Down Conversions	4 / 14	1/8
Punts: Nbr-Yds-Long-Avg	4-86-42-21.5	5-182-44-36.4
Average Drive Start	25.9	37.1
Time of Possession	32:45	15:15

	SEHS	MHS
1st Downs	17	15
Total Yards	303	348
Passing: Comp-Att-Int-TD	19 / 30 / 0	14 / 23 / 1
Passing Net: Yards	251	112
Rushing: Att-Yds	33-33-52-0	35-256
Fumbles / Lost	0/0	2/1
Sacks - TFLS	1 -(-9)	2 - (-26)
Penalty - Yards	2 - 10	9 - 85
3rd Down Conversions	4 / 14	4 / 14
Punts: Nbr-Yds-Long-Avg	0 - 0 - 0	2 - 15 - 13
Average Drive Start	36.9	33.7
Time of Possession	21:40	26:20

	SEHS	GHS
1st Downs		
Total Yards		
Passing: Comp-Att-Int-TD		
Passing Net: Yards		
Rushing: Att-Yds		
Fumbles / Lost		
Sacks - TFLS		
Penalty - Yards		
3rd Down Conversions		
Punts: Nbr-Yds-Long-Avg		
Average Drive Start		
Time of Possession		

	SEHS	SIHS
		1 - 2
1st Downs		
Total Yards		
Passing: Comp-Att-Int-TD		
Passing Net: Yards		
Rushing: Att-Yds		
Fumbles / Lost		
Sacks - TFLS		
Penalty - Yards		
3rd Down Conversions		
Punts: Nbr-Yds-Long-Avg		
Average Drive Start		
Time of Possession		

	SEHS	CFN
1st Downs Total Yards Passing: Comp-Att-Int-TD Passing Net: Yards Rushing: Att-Yds Fumbles / Lost Sacks - TFLS Penalty - Yards		
3rd Down Conversions Punts: Nbr-Yds-Long-Avg Average Drive Start Time of Possession		

	SEHS	CM 3 - 0
1st Downs		
Total Yards		
Passing: Comp-Att-Int-TD		
Passing Net: Yards		
Rushing: Att-Yds		
Fumbles / Lost		
Sacks - TFLS		
Penalty - Yards		
3rd Down Conversions		
Punts: Nbr-Yds-Long-Avg		
Average Drive Start		
Time of Possession		

	SEHS	AH
1st Downs Total Yards Passing: Comp-Att-Int-TD Passing Net: Yards Rushing: Att-Yds Fumbles / Lost Sacks - TFLS Penalty - Yards 3rd Down Conversions Punts: Nbr-Yds-Long-Avg Average Drive Start		
Time of Possession		

29 PLAYOFF APPEARANCES 13 REGIONAL TITLES 13X STATE SEMI-FINALIST STATE CHAMPS 2010, 2014, 2015, 2018, 2021, 2022, 2023

#### **TWO LOSS SEASONS:**

Its been rarity since 2010 that the Eagles have two regular season losses. Prior to this year the Eagles lost more than 2 games was 2018. That year they went on to win a state title.

2018: 6-3 won State Title

2016: 7-2

2014: 8-2 State Title

2011: 7-3

2009 was the last sub .500 year at 4-6. That marks 15 consecutive winning seasons and 7 state titles.

#### **WELCOME BACK:**

The Eagles are playing this week's "home" game at Tressel Field at Finnie Stadium for the first time since 2019.

That year they hosted Medina in a first round playoff game.

From 1980 to 1988 St. Ed's played their home games on the turf at Baldwin Wallace University.

#### **200 YARDS PASSING:**

Thomas Csayni's 244 passing yards was the first 200 yard plus game for an Eagle QB since week seven in 2023.

Casey Bullock threw for 257 yards and was the only game for more than 200 yards passing yards by the Eagles.

200 yard games last 11 seasons

2024: 1x 2023: 1x 2022: none 2021: 3x 2020: none 2019: 1x 2018: 2x 2017: 2x 2016: 3x 2015: 4x 2014: 6x

#### TD STREAK:

The Eagles touchdown streak is at 29 games. St. Ed's 31 game TD streak was snapped in 2022 with a 6-0 win at Cincinnati Moeller.

#### **GOOD HANDS:**

Zack Hackleman had nine receptions for 161 yards with a touchdown against Massillon

That is the most yards in a game since 2022, when Kyan Mason had 118 receiving yards.

#### **GLENVILLE NOTES:**

- Won 2 consecutive Division four state titles
- Qualified for the playoffs in 21 of the last 27 seasons
- Only one losing season in 27 years
- Ted Ginn Sr. elected to the NFHS Hall of Fame
- Have won 172 straight Senate League games. Last loss was to East Tech in the 1997 Senate championship game.
- Won 26 straight league titles
- 2009 they were the first Cleveland public school to play in a state championship game.

#### **SITTING AT 198:**

Coach Tom Lombardo is two wins away from 200 career victories.

He picked up his 100th win at St. Ed's vs Archbishop Hoban last season.

#### ST. ED'S OPPONENTS:

Nine of the ten teams on the Eagles schedule in 2024 made the playoffs in Ohio or their home state.

Four Opponents won state titles in 2023:

Philadelphia St. Joe's (Pa.) Boyle County (Kentucky) Massillon, Ohio D2 Glenville Ohio D4



29 PLAYOFF APPEARANCES 13 REGIONAL TITLES 13X STATE SEMI-FINALIST STATE CHAMPS 2010, 2014, 2015, 2018, 2021, 2022, 2023

#### RETURNING AWARD WINNERS: TAKE IT TO THE HOUSE:

Nate Gregory: All-Ohio First Team Brandon White: All-Ohio 2nd Team return for a touchdown vs Last Bradley Eaton: All-Ohio 2nd Team Kellen Moyer: All-Ohio Honorable Mention

Zach Hackleman: All District

Honorable Mention

Archer Soltis: All District

Honorable Mention

Sawyer Premintine: All District

Honorable Mention

#### **BIG KICKS**;

Senior Kicker Kellen Moyer's 44 yard field goal was his longest in his career against Elder. It's the eight longest kick since 2010

- 45 yds Mason Lawler vs Moeller (2016)
- 2024 44 yds Kellen Moyer vs Elder (2024)
- 43 yds Jake Budyka vs Stow (2015)
- 41 yds Brendan Swan vs Football North (2018)
- 40 yds Tyler Masilio vs **Buchtel** (2012)
- 39 yds Dakota Janke vs Toledo C.C. (2021)
- 38 yds Grant Saranger vs Euclid (2019)
- 36 yds Kellen Moyer vs Springfield (2023)
- Longest Field in school history is 52 yards by Brian Pierce and Joe Kleinsmith

Bradley Eaton's 93 yard kick week is the sixth longest kick off return since 2010.

Longest Kick returns since 2010:

Anthony Young	99 yds 2012
Shaun Crawford	99 yds 2014
Kyan Mason	99 yds 2022
Joe Formani	98 yds 2019
Kyan Mason	96 yds 2021
Joel Castleberry	95 yds 2020
Quintel Kent	94 yds 2018
<b>Bradley Eaton</b>	93 yds 2024
Anthony Young	93 yds 2011
Kyan Mason	92 yds 2021
Joe Formani	92 yds 2019
Carlton Landingham	80 yds 2021
Logan Nash	90 yds 2019
Kyle Fallon	87 yds 2015
Caden Kolesar	86 yds 2018
Carlton Landingham	80 yds 2021
Eddie Andrews	79 yds 2023



#### **EAGLE COLLEGE WATCH:**

College Commit:

Thomas Csanyi: Ashland Univ. Nate Gregory: Coastal Carolina

College Offers

Bradley Eaton: 14 D1 offers (Army, Air Force, Penn, Harvard,

BGSU, KSU)

Brandon White: 5 D1 offers (Coastal Carolina, Robt. Morris,

Akron, Marshall, KSU)

Sawyer Prementine: Ashland,

Tiffin

Mason Wilhelm: 5 D1 Offers (Coastal Carolina, Charlotte,

Toledo, KSU, Miami)



29 PLAYOFF APPEARANCES 13 REGIONAL TITLES 13X STATE SEMI-FINALIST STATE CHAMPS 2010, 2014, 2015, 2018, 2021, 2022, 2023

### **EAGLES BY THE NUMBERS 2024**

LAGEL		TIE HOW		TO LULT
Home Natural grass Night game	0-0 I	Away Field turf Day game	1-0 3-1 2-1	Neutral 0-0
Wearing Gold Wearing White Wearing Gree Wearing Black	e Jerseys n Jersey	S		0-0 1-0 2-1 0-1
Leading after 1 Trailing after 1 Tied after 1st o	st quarte			0-0 1-0 2-2
Leading at Ha Trailing at Half Tied at Halftim	ftime			3-0 0-1 0-1
Leading After Trailing After Tied after 3rd	Three Qu			2-0 1-2 0-0
Leads In Time Trailing In Tim				<i>3-1</i> 0-1
Winning the Tournover Marg	nover M	•		1-1 1-1 1-0
Score on First	Possess	sion		0-1
Gaining More Rushing 100+ Passing 100+ Passing 150+ Passing 200+	Yards Yards Yards	nan Opponen	t	2-0 3-1 3-2 1-1 0-1
Opponent Und Opponent Und Opponent Und	der 100 \	∕ards Passing	)	3-0 1-1 3-2
Scoring 19 poi Scoring 20-29 Scoring 30-39 Scoring 40-49	points points	SS		0-0 2-2 1-0 0-0
Largest Halftin	ne lead	28 vs St. J 14 vs Pick		•
Largest Halftin	ne defici	t 3 vs Mass	illon	
Playing After a				2-2 1-0

#### **EAGLES IN OVERTIME**

The Eagles are 7-6 in overtime games since 1987. St. Ed's is 2-2 in OT playoff games and 5-4 in regular season OT games

2021 MOELLER DEFEATED ST. EDWARD 28-21 (10T) 2019 MENTOR DEFEATED ST. EDWARD 36-35 (1 OT)

(REGIONAL FINAL)

2016 ST. IGNATIUS DEFEATED ST EDWARD 38-31(1 OT)

2011 ST. EDWARD DEFEATED GLENVILLE 17-14 (1 OT)

2005 ST. EDWARD DEFEATED BENEDICTINE 41-38 (3 OT)

2003 ST. EDWARD DEFEATED MENTOR 13-10 (1 OT) (REGIONAL FINAL)

2003 WARREN HARDING DEFEATED ST. EDWARD

27-20 (1 OT)

2001 ST. EDWARD DEFEATED MAYFIELD 35-28 (2 OT )

(REG QUARTER FINAL)


2001 ST. EDWARD DEFEATED ST. IGNATIUS 44-41 (1 OT)

1997 ELDER DEFEATED ST EDWARD 35-28 (3 OT)

1996 ST. EDWARD DEFEATED ST. IGNATIUS 12-9 (1 OT)

1993 ST. IGNATIUS DEFEATED ST EDWARD 35-34 (3 OT)

1989 ST. EDWARD DEFEATED LAKEWOOD 10-7 (1 OT)



### 29 PLAYOFF APPEARANCES 13 REGIONAL TITLES 13X STATE SEMI-FINALIST

STATE CHAMPS 2010, 2014, 2015, 2018, 2021, 2022, 2023

	STATE CHAPITS 2010,					
	SEHS	<b>Opponents</b>				
Total Games Played	5	5				
Games Played at Home Site	4	1				
Points Scored	129	107				
Points Scored per Game	25.8	21.4				
Points 1st Quarter	7	14				
Points 2nd Quarter	91	38				
Points 3rd Quarter	21	24				
Points 4th Quarter	10	31				
Points Overtime	0	0				
First Downs - Total	89	70				
First Downs - Rush / Pass / Penalty	44 / 33 / 12	30 / 32 / 8				
First Downs per Game	17.8	14.0				
Rushing Attempts	192	137				
Net Yards Rushing	695	571				
Yards per Rush	3.6	4.2				
Yards Rushing per Game	139.0	114.2				
Long Rush	75	47				
Rushing Touchdowns	8	7				
Rushing Yards after Contact	572	436				
Net Yards Passing	779	745				
Completed - Attempted - Intercepted	60 - 105 - 8	61 - 125 - 4				
Completion Percentage	57.1%	48.8%				
Yards per Completion	13.0	12.2				
Yards Passing per Game	155.8	149.0				
Passing Touchdowns	9	6				
Long Pass	69	69				
Yards After Catch	283	399				
Pass Efficiency Rating	132.51	108.30				
Total Offensive Plays	297	262				
Total Net Yards	1,474	1,316				
Average Gain per Play	5.0	5.0				
Average Yards per Game	294.8	263.2				
1st Down Plays: Number / Average	122 / 5.6	108 / 4.7				
2nd Down Plays: Number / Average	94 / 5.1	82 / 4.1				
3rd Down Plays: Number / Average	63 / 3.7	63 / 6				
4th Down Plays: Number / Average	18 / 4.5	9 / 9.7				
Fumbles - Number/Lost	0/0	5/3				
Turnover Margin (fumbles & INTs)	-1	+1				

All Penalties: Number - Yards	24 - 241	43 - 371
Yards Penalized per Game	48.2	74.2
Offensive Penalties: Number - Yards	12 - 100	25 - 158
Defensive Penalties: Number - Yards	12 - 141	18 - 213
Punts: Number - Yards - Long	15 - 363 - 42	24 - 709 - 44
Yards per Punt	24.2	29.5
Punts inside 20	3	2
Punt Returns: Number - Yards - Long	5 - 31 - 20	5 - 26 - 13
Punt Returns - Average	6.2	5.2
Punt Returns - TDs	0	0
Kick Returns: Number - Yards - Long	18 - 343 - 93	10 - 202 - 34
Kickoff Returns - Average	19.1	20.2
Kickoff Returns - TDs	1	0
Interceptions: Number - Yards - TDs	4 - 26 - 0	8 - 179 - 1
Fumble Recoveries: Number - Yards - TDs	32 - 0	0 - 0 - 0
Time of Possession - Total	123:36	116:24
Time of Possession per Game	24:43	23:16
Time of Possession - 1st Half	57:08	62:52
Time of Possession - 2nd Half	66:28	53:32
3rd Downs: Number Converted / Number	24 / 63	23 / 63
3rd Down Conversion Percentage	38.1%	36.5%
4th Downs: Number Converted / Number	8 / 18	6/9
4th Down Conversion Percentage	44.4%	66.7%
Sacks (by): Number - Yards	15 - (-75)	6 - (-45)
Tackles for Loss (no sacks): Number - Yards	19 - (-28.5)	12 - (-33)
Safeties	0	0
Field Goals: Made - Attempted	1 - 2	3 - 3
Longest Field Goal Made	44	32
Extra Points: Made - Attempted	18 - 18	14 - 14
Red Zone Chances - Scores	14-12	12-12
Red Zone Success Rate	85.7%	100.0%
Number of Drives	51	52
Average Drive Start	36.5	32.8

	<u> </u>	oints Lead	Receiving TD	Field Goal	PAT	Kick Return	Punt Return	INT Return	Fumble Return	2.5.1.6	
#	Name	Points	Points	Points	Points	TD Points	TD Points	TDPoints	TD Points	2-Point Conv. Points	<b>Total Points</b>
2	Brandon White	18	6	0	0	0	0	0	0	0	24
40	Kellen Moyer	0	0	3	18	0	0	0	0	0	21
8	Zach Hackleman	6	12	0	0	0	0	0	0	0	18
6	Mason Sak	0	12	0	0	0	0	0	0	0	12
19	Joe Saffold	0	12	0	0	0	0	0	0	0	12
26	Tyrese Buchanan	12	0	0	0	0	0	0	0	0	12
43	Bradley Eaton	0	6	0	0	6	0	0	0	0	12
1	Luke Hess	0	6	0	0	0	0	0	0	0	6
12	Thomas Csanyi	6	0	0	0	0	0	0	0	0	6
32	Nate Gregory	6	0	0	0	0	0	0	0	0	6
	•										

Total Offense		Rushing Yards		_	TDs	INTs	# of Rushes	# of Passes	# of Plays	Yards per Play
SEHS	779	695	1474	75	17	8	192	105	297	5.0

	t. Edward Eagles 2024 Season						,011			Landina	Landing
								Leading	Leading	Leading	Leading
SAME	DATE	OPPONENT	RES	ULT			W-L	Passing (#-Yds)	Rushing (#-Yds)	Receiving (#-Yds)	Tackles-Sacks-TFLs
1	Fri, Aug 23	@ Pickerington North	w	28	-	0	1 - 0	Thomas Csanyi: 11-21-188	Brandon White: 21-90	Zach Hackleman: 3-71	Aiden Peterson: 12-0-0
2	Sat, Aug 31	vs St. Joseph's Prep (PA)	w	35	-	21	2 - 0	Thomas Csanyi: 10-21-147	Brandon White: 19-105	Joe Saffold : 4-58	Nate Gregory : 17-1-2
3	Sat, Sep 07	vs Boyle County (KY)	L	21	-	38	2 - 1	Thomas Csanyi: 10-17-91	Brandon White: 15-66	Luke Hess: 3-35	Nate Gregory : 24-0-0
4	Sat, Sep 14	vs Elder	w	24	-	17	3 - 1	Thomas Csanyi: 10-15-103	Ty Buchanan : 32-161	Luke Hess: 4-22	Yon German : 6-0-0
5	Fri, Sep 20	vs Massillon	L	21	-	31	3 - 2	Thomas Csanyi: 19-30-251	Tyrese Buchanan : 20-50	Zach Hackleman: 10-161	Nate Gregory : 18-0-1

#### 2024 St. Edward Explosive Plays By Length (20 yds or more)


Туре	Yds	Play	Opponent
KO Return	93	Bradley Eaton TD	St Joe's (Pa)
Run	75	Brandon White TD	St Joe's (Pa)
Pass	69	Thomas Csayni to Zack Hackleman TD	Massillon
FG	44	Kellen Moyer FG GOOD	Elder
Pass	40	Thomas Csanyi to Mason Sak TD	Pick North
Pass	39	Thomas Csanyi to Joe Saffold TD	Pick North
Pass	39	Thomas Csayni to Zack Hackleman	Massillon
Pass	35	Thomas Csayni to Zack Hackleman	Elder
Pass	33	Thomas Csayni to Zack Hackleman	St Joe's (Pa)
Pass	31	Thomas Csayni to Zack Hackleman TD	Pick North
Int Ret	25	Aydin Buchanan	Elder
Pass	24	Thomas Csanyi to Mason Sak	St Joe's (Pa)
Pass	24	Thomas Csanyi to Joe Saffold TD	St Joe's (Pa)
Run	24	Ty Buchanan	Elder
Pass	23	Thomas Csanyi to Luke Hess TD	Boyle County


## St. Edward 2024 Individual Statistics

	ip Aii	Yaras	Long	Comp %	TDs	INTS	QB Rating
sanyi	60 10	4 779	69	57.69%	9	7	135.71
cas (11)	0 1	0	0	0.00%	0	1	-200.00
~	60 10	5 770	60	57 14%	0	R	132.51
	ck Con sanyi ucas (11)	sanyi 60 10- licas (11) 0 1	sanyi 60 104 779 licas (11) 0 1 0	sanyi 60 104 779 69 Icas (11) 0 1 0 0	sanyi 60 104 779 69 57.69% icas (11) 0 1 0 0 0.00%	sanyi 60 104 779 69 57.69% 9 ucas (11) 0 1 0 0 0.00% 0	sanyi 60 104 779 69 57.69% 9 7 licas (11) 0 1 0 0 0.00% 0 1

#	Running Back	Rushes	Yards	TDs	Long	Yds/Rush
26	Tyrese Buchanan	73	294	2	24	4.0
2	Brandon White	55	261	3	75	4.7
12	Thomas Csanyi	35	74	1	14	2.1
24	Anthony Camargo	8	19	0	8	2.4
19	Joe Saffold	6	37	0	14	6.2
43	Bradley Eaton	5	9	0	7	1.8
8	Zach Hackleman	5	-8	1	13	-1.6
32	Nate Gregory	3	8	1	4	2.7
0	Team	2	1	0	2	0.5
	Total Rushing	192	695	8	75	3.6

#	Receiver	Catches	Yards	Long	TDs	Yds/Catch
8	Zach Hackleman	20	343	69	2	17.2
19	Joe Saffold	16	197	31	2	12.3
1	Luke Hess	11	105	23	1	9.5
2	Brandon White	5	39	15	1	7.8
6	Mason Sak	3	68	40	2	22.7
26	Tyrese Buchanan	2	6	3	0	3.0
43	Bradley Eaton	1	14	14	1	14.0
27	Angel Hillsman	1	6	6	0	6.0
24	Anthony Camargo	1	1	1	0	1.0
	Total Receiving	60	779	69	9	13.0





#	Kickers	FG Made	FG Att I	_ong	XP Made	XP Att.	Kickoffs	Yards	Average -	T-backs
40	Kellen Moyer	1	1	44	18	18	0			
38	Pj Barkley		0			0	23	1258	54.7	12
	Team					0	1	25	25.0	0
	Total	1	1	44	18	18	24	1283	53.5	12
#	Punters	Punts	Yards	Averag	e Long	In 20	Caught	Downed	T-bacl	ks
3	8 Pj Barkley	14	1 36	3 25.9	42	3	4	5	1	

42	Dunellass Catava	7	244	00.4	00	4	220		_
#	Kick Returner	Kick Returns	Yards	Average	Long	TDs Y	/ds A/P		
	Total	15	363	24.2	42	3	4	5	1
0	Team	1	0	0.0	0	0	0	0	0
38	Pj Barkley	14	363	25.9	42	3	4	5	1

#	Kick Returner	Kick Returns	Yards	Average	Long	TDs	Yds A/P
43	Bradley Eaton	7	211	30.1	93	1	229
3	Nick Variglotti	6	88	14.7	26	0	119
1	Luke Hess	1	13	13.0	13	0	118
2	Brandon White	1	12	12.0	12	0	312
7	Triston Addison	1	12	12.0	12	0	12
48	Landon Lehmer	1	7	7.0	7	0	7
88	Noah Ratchford	1	0	0.0	0	0	0
	Total	18	343	19.1	93	1	1872

#	Punt Returner	Punt Returns	Yards	Average	Long	TDs	Yards All Purpose
3	Nick Variglotti	4	31	7.8	20	0	119
43	Bradley Eaton	1	0	0.0	0	0	229
	T-4-1	5	21	6.2	20	^	1/60



#### ST. EDWARD EAGLES

### 2024 VARSITY FOOTBALL





#	N	ame	Ht	Wt	Pos	Yr
1	Luke	Hess	6'0	170	WR	12
2	Brandon	White	5'8	190	RB	11
3	Nick	Variglotti	5'10	155	DB	12
4	Aydin	Buchanan	5'11	190	DB	12
5	Behlen	Waugh	6'0	210	LB	12
6	Mason	Sak	6'0	180	WR	12
7	Triston	Addison	5'9	170	DB	12
8	Zach	Hackleman	6'1	170	WR	11
9	Caden	Yondo	6'1	200	QB	11
10	Jonny	Evanchick	6'0	170	QB	11
11	Yon	German	6'0	215	DL	12
11	Langston	Lucas	6'0	190	QB	10
12	Thomas	Csanyi	6'2	190	QB	12
13	Brayden	Thomas	6'0	165	DB	11
14	Brodon	Moore	5'10	190	DB	11
15	Jimmy	Conway	5'7	140	WR	11
16	Zymir	Knox	6'3	190	WR	11
17	Jamal	Seder	6'0	190	DB	12
18	Braylen	Adams	6'1	170	DB	11
19	Joe	Saffold	6'0	175	WR	11
20	John	Filippou	5'8	165	RB	12
21	Makhi	Boone	6'0	165	DB	11
22	Kheyden	King	5'10	205	LB	12
23	Diondre	Taylor	6'1	265	DL	11
23	Owen	Scanlon	5'7	190	LB	10
24	Anthony	Camargo	5'9	165	RB	12
25	Robert	Mcdougald	6'0	175	DB	11
26	Tyrese	Buchanan	5'10	175	RB	11
26	BP	Paulozzi	6'3	215	DL	10
27	Angel	Hillsman	6'0	190	TE	12
28	Braden	Mihal	5'9	145	DB	11
29	Alex	Mezquita	6'0	145	DB	11
30	Anthony	Fiala	6'0	200	LB	11
31	Nick	Christman	6'0	220	DL	11

#	Na	ame	Ht	Wt	Pos	Yr
32	Nate	Gregory	6'0	230	LB/RB	12
33	Joseph	Nemeth	5'9	195	LB	12
34	Colton	Fee	6'0	220	DL	12
35	Calan	Tarry	5'8	170	DB	11
35	Rowan	Kelley	5'9	165	DB	10
36	Luke	Ardito	5'11	210	DL	10
38	PJ	Barkley	6'3	195	K	12
39	Brendan	Shultz	6'3	230	DL	11
40	Kellen	Moyer	5'11	185	K	12
40	Ben	Guidugli	5'10	160	LB	10
41	Kirollos	Youssef	6'0	190	DL	12
42	Nick	Gabor	5'10	205	DL	11
43	Bradley	Eaton	5'9	170	DB/RB	12
44	Hunter	Elliott	6'0	175	LB	12
45	Aiden	Peterson	6'0	200	LB	11
47	Colin	Crocker	6'2	220	DL	11
48	Landon	Lehmer	5'11	180	DB	10
54	Jaden	Woods	6'0	275	DL	12
58	Alec	Dabney	5'11	235	OL/DL	12
70	Mason	Wilhelm	6'4	290	OL	11
71	Jahmal	Menefield	6'0	305	OL	11
73	Jameson	Mathers	6'1	250	OL	11
74	Archer	Soltis	6'2	300	OL	12
75	Landon	Walkem	6'2	315	OL	10
76	Sawyer	Prementine	6'3	290	OL	12
76	Ryan	Flanagan	5'11	280	OL	10
78	Bryce	Richardson	6'0	230	OL	11
78	Xavier	Krzak	6'4	290	OL	10
79	Jack	Marquard	6'5	265	OL	10
80	Quinn	Kelley	6'2	160	WR	12
81	Owen	Murtaugh	6'3	180	TE	11
81	Oliver	Sito	6'4	200	TE	10
82	Ryan	Mikovsky	6'0	170	WR	11
83	Jonah	Koopman	6'3	180	WR	11
84	James	ODonnell	5'10	145	WR	11
88	Noah	Ratchford	6'0	175	WR	11
96	Rohan	Campbell	6'0	350	DL	11
99	Ray	Jenne	5'10	230	DL	12

- 3 Nick Va-rih-glotti
- 5 Bey-lin Wah
- 10 Jonny Eh-van-chick
- 12 Thomas Chaney
- 14 Bro-done Moore
- 15 Zack Hack-el-man
- 22 Kay-den King
- 30 Anthony Fee-ah-la
- 36 Nick Va-rih-glotti
- 41 Ki-roll-yus You-seff
- 46 Joe Neh-mith
- 48 Landon Lee-mer
- 75 Sawyer Preh-min-tine
- 98 Ed Too-tak
- 99 Raymond Jenny

#### ST. EDWARD EAGLES

### 2024 VARSITY FOOTBALL



#### STATE CHAMPIONS 2010 | 2014 | 2015 | 2018 | 2021 | 2022 | 2023

#	N	lame	Ht	Wt	Pos	Yr
1	Luke	Hess	6'0	170	WR	12
2	Brandon	White	5'8	190	RB	11
2	Antonio	Robinson	5'8	175	RB	10
3	Nick	Variglotti	5'10	155	DB	12
3	Dacien	Williams	5'7	136	WR	10
4	Aydin	Buchanan	5'11	190	DB	12
4	Will	Addington	5'11	170	QB	10
5	Behlen	Waugh	6'0	210	LB	12
6	Mason	Sak	6'0	180	WR	12
6	Jack	Abraham	5'10	180	QB	10
7	Triston	Addison	5'9	170	DB	12
8	Zach	Hackleman	6'1	170	WR	11
8	Jayvon	Woods	5'6	160	RB	12
9	Caden	Yondo	6'1	200	QB	11
9	Brody	Costin	6'2	170	WR	10
10	Jonny	Evanchick	6'0	170	QB	11
11	Yon	German	6'0	215	DL	12
11	Langston	Lucas	6'0	190	QB	10
12	Thomas	Csanyi	6'2	190	QB	12
12	Nicholas	Bradley	5'6	160	DB	10
13	Brayden	Thomas	6'0	165	DB	11
13	Joe	D'Ambrosia III	5'11	155	QB	10
14	Brodon	Moore	5'10	190	DB	11
14	CJ	Campbell	5'9	157	DB	10
15	Jimmy	Conway	5'7	140	WR	11
15	Micah	Williams	6'0	160	DB	10
16	Zymir	Knox	6'3	190	WR	11
16	Corbin	Herniman	6'0	160	LB	10
17	Jamal	Seder	6'0	190	DB	12
17		19/2/2019 (000)	5'9	165	DB	10
18	Jayden	Sinkovic Adams	6'1	170	DB	11
18	Braylen Casey	Kelley	6'5	170	WR	10
19	Joe	Saffold	6'0	175	WR	11
19		Zart	5'8	159	WR	10
	Brayden					
20	John	Filippou	5'8	165	RB	12
	Makhi	Boone	6'0	165	DB	
21	BranDon	Gay	6'0	160	DB	10
22	Kheyden	King	5'10	205	LB	12
23	Diondre	Taylor	6'1	265	DL	11
23	Owen	Scanlon	5'7	190	LB	10
24	Anthony	Camargo	5'9	165	RB	12
24	John	Troy	6'0	175	LB	10
25	Robert	Mcdougald	6'0	175	DB	11
25	Colin	Tedesco	5'9	165	RB	10
26	Tyrese	Buchanan	5'10	175	RB	11
26	BP	Paulozzi	6'3	215	DL	10
27	Angel	Hillsman	6'0	190	TE	12
27	Max	Cintron	5'4	142	RB	10
28	Braden	Mihal	5'9	145	DB	11
29	Alex	Mezquita	6'0	145	DB	11
29	Gavin	Dubinsky	5'9	192	DL	10
30	Anthony	Fiala	6'0	200	LB	11
30	Sherrod	Thompson	5'7	150	LB	10

#	N	ame	Ht Wt Pos		Yr	
31	Nick	Christman	6'0	220	DL	11
31	Aaron	Anderson	5'7	145	RB	10
32	Nate	Gregory	6'0	230	LB/RB	12
32	Garrett	Andexler	5'7	152	DB	10
33	Joseph	Nemeth	5'9	195	LB	12
33	Luke	Andrachik	5'11	150	K/P	10
34	Colton	Fee	6'0	220	DL	12
35	Calan	Tarry	5'8	170	DB	11
35	Rowan	Kelley	5'9	165	DB	10
36	Luke	Ardito	5'11	210	DL	10
38	Gabriel	Martinez	5'10	200	LB	10
38	PJ	Barkley	6'3	195	K	12
39	Brendan	Shultz	6'3	230	DL	11
40	Kellen	Moyer	5'11	185	K	12
41	Kirollos	Youssef	6'0	190	DL	12
42	Josh	Webber	5'10	165	DB	10
42	Nick	Gabor	5'10	205	DL	11
43	Bradley	Eaton	5'9	170	DB/RB	12
44	Gaetano	Greco	5'10	187	LB	10
44	Hunter	Elliott	6'0	175	LB	12
45	Aiden	Peterson	6'0	200	LB	11
46	Gavin	Hallett	5'10	160	LB	10
47	Colin	Crocker	6'2	220	DL	11
48	Landon	Lehmer	5'11	180	DB	10
54	Jaden	Woods	6'0	275	DL	12
56	Jaemir	Golston	5'6	193	LB	10
57	Jimmy	Biondi	5'7	245	OL	10
58	Alec	Dabney	5'11	235	OL/DL	12
68	Ben	Dawson	6'1	225	DL	10
70	Mason	Wilhelm	6'4	290	OL	11
70	Connor	Morris	6'2	235	OL	10
71	Jahmal	Menefield	6'0	305	OL	11
71	Brody	Kincaid	6'4	225	OL	10
73			6'1	250	OL	11
74	Jameson	Mathers Soltis	6'2	300	OL	12
	Archer	THE RESERVE OF THE PARTY OF THE		21		10
75 76	Landon	Walkem	6'2 6'3	315	OL OL	12
76	Sawyer	Prementine	5'11	290	OL	10
78	Ryan	Flanagan	6'0	230	OL	11
78	Bryce	Richardson Krzak	6'4	290	OL	10
79	Xavier Jack		6'5	265	OL	10
80		Marquard	6'2	160		12
	Quinn	Kelley	(1. (T) (C) (-)	0.000	WR	
81	Owen	Murtaugh	6'3	180	TE	11
81	Oliver	Sito	6'4	200	TE	10
82	Ryan	Mikovsky	6'0	170	WR	11
83	Jonah	Koopman	6'3	180	WR	11
83	Abdur	Kazmi	6'0	145	WR	10
84	James	ODonnell	5'10	145	WR	
88	Noah	Ratchford	6'0	175	WR	11
91	Nick	DellaMea	5'10	195	DL	10
96	Rohan	Campbell	6'0	350	DL	11
99	Ray	Jenne	5'10	230	DL	12
99	Aaron	Smith	6'4	220	DL	10

Head Coach: Tom Lombardo Defensive Coordinator: Pete Pappas | Assistant Coaches: Tom Becks '77, Bob Conroy, Dan Corcoran '07, Dillon Franciscus '19, T.J Gallagher '06, Ben Lavisky '20, Joe Petraioulo, Jeff Pietrowski '20, Bill Rockwell, Dan Scanlon '95, Brad Staples '10, Norm Stickney, Matt Wilhelm, Adam Williams'14| Equipment Manager: Liam Mcllwee '21 | Student Managers: Nathan Andrist'26, Michael Hartfrant '26 | Director of Strength and Conditioning: Auggie Promersberger | Assistant Strength Coaches: Derek Dernier, Shane Barker '21Trainers: Brandon Bartlome, Brian Warner | Physical Therapist:

GLENVILLE HIGH SCHOOL VARSITY FOOTBALL ROSTER 2024
CEO Dr. Warren Morgan, Principles Kendra Holloway Glenville HS, Damon Holmes Ginn Academy
Athletic Director Anthony Caserio, Head CoachTed GinnSr. School Colors: Red & Black School Mascot Tarblooder Assistant Coaches James Gordon, Don Van Drei, Matt Chinchar, Rayshawn Croddock, Frank Stretar

Name	Class	POS	нт	wt	# Name	Class	POS	нт	WT
1 Jordin Johnson	11	WR/DB	5′7″	152	40 Demetrius Bolden	9	RB/LB	5'10"	150
3 Chris Newell JR	11	RB/DB	5′10″	186	42 Alex Smith	9	RB/DB	5′7″	165
4 Pauly Sadler	11	WR/DB	5'11"	180	44 Breylon Gibson	9	QB/LB	5′9″	186
5 Jamari Townsend`	12	WR/DB	5′10″	171	45 Tae'vion Lacey	9	RB/LB	5′7″	155
6 Aaron Scales	11	RB/LB	5′9″	179	50 Nylin Glover	11	OL/DL	6'0"	275
7 Kaylon Bailey	10	RB/DE	6'1"	230	52 Andre Carlton	12	OL/DL	5′10″	245
8 Cincere Johnson	11	FB/LB	6'2"	225	54 Demetrius Rouden	10	OL/DL	6'1"	245
9 Di'Marion Gill	12	FB/LB	6'3"	235	55 Napoleon Madison	12	OL/DL	5′5″	250
10 Arvell Nelson	11	QB/DB	6'3"	170	57 Camaron Hamilton	10	OL/DL	6'1"	265
11 Anthony Pitts	12	WR/DB	5'9"	167	60 Deante Remrent	9	OL/DL	5′10	255
12 Demetrius Harper	12	WR/DB	5′10″	172	61 Joseph Randolph	9	OL/DL	5′11″	275
13 Layvon Reed	12	WR/DB	5'9"	140	62 Amaud Lessear	10	OL/DL	6'2"	288
14 Quincy Rogers	12	WR/DB	6'0"	177	64 Makahi Maddox	10	OL/DL	6'2"	288
15 Josiah Hollingshead	11	WR/LB	6'2"	164	66 Jamari Goodgame	10	OL/DL	5'11"	267
16 DeAnthony Crittenden	10	WR/DB	5′9″	148	70 Christopher Lucious	10	OL/DL	5'9"	285
17 LaMarques Greenwood I	II 10	QB/DB	6'0"	170	71 Marquis Whipple	11	OL/DL	6'3"	305
18 Donald Overby	12	WR/DB	6'1"	200	73 Jamir Perez	11	OL/DL	6'4"	321
19 Jaylen Edwards	9	WR/DB	5'6"	140	74 Ty Martin	10	OL/DL	5'9"	265
20 Isaiah McCullum	12	WR/DB	6'0"	165	75 Judah Lewis	11	OL/DL	5'11"	265
21 Christian McAlpine	12	WR/DB	5′11"	160	77 Jamar Bryant	12	OL/DL	6'2"	265
22 Devron Mills	10	WR/DB	5′11"	173	78 Isaiah Switzer	12	OL/DL	6'6"	285
23 Cartez Yancy	11	FB/LB	6'1"	228	79 Karmello Williams	11	OL/DL	6'0"	295
24 Uriah Webber	11	RB/LB	6'0"	195	80 Demetrius Bryant	11	K/WR	6'1"	176
25 London Hearn	10	WR/DB	5′9″	145	81 Garry Pritchett	9	WR/DB	5'9"	156
26 Romell Phillips	10	RB/LB	5′9″	163	82 Jaylen Clipps	12	WR/DB	5'10	150
27 Dylan Roddy	11	FB/LB	6'0"	207	83 Colleone Langham	9	WR/DB	6'0"	160
28 Khaverei Marshall	10	RB/DB	5′10″	166	84 Calib Walton	10	WR/DB	5′5″	134
29 Cardale Scott	9	WR/DB	5'8"	155	85 Elijah Harden	9	WR/DB	5'9"	158
30 Khalil Al-amin Jr	10	WR/DB	5′7″	155	88 Eniere Lemon	9	WR/DB	6'1"	195
31 Jarvis Cockwell	11	Wr/DB	5′11″	170	90 Ashtyn Anderson	10	OL/DL	6'1"	214
32 Johnell George	12	TE/DE	6'1"	225	91 Izayah Jackson	10	WR/DB	5'9"	135
33 Jamal Goodson	9	RB/LB	5′4″	180	92 Tian Jennings	10	WR/DB	5′6″	137
34 Curtis Yancy	10	RB/LB	5′11″	200	93 Rayon Carter	10	WR/DB	6'0"	164
35 Jaquan Gibson	9	WR/DB	5′10	162	94 Ge'mir Johnson	11	OL/DE	6′ 2″	215
37 Chauntice Greer	12	WR/DB	6'1"	178	99 Lorenzo Smith	9	TE/DE	6'0"	200
38 Martez Gullatt	10	RB/FB	5′11″	200	0 Willie Hamilton	12	RB/LB	5′5″	155
39 Rayjon Angler	10	RB/LB	5'9"	190					

### **Glenville Starters**

Offensiv	e staters						
# Nam		Class	POS		HT	WT	
	ll Nelson	11	QB		6'3"	170	
26 Rom	ell Phillips	11	RB		5'9"	163	
18 Dona	ald Overby	12	WR		6'1"	200	
5 Jamar	i Townsend `	12	WR		5′10″	171	
13 Layvo	on Reed	12	WR		5′9″	140	
4 Pauly	Sadler	11	WR		5′11″	160	
9 Di'Ma	rion Gill	12	TE		6'3"	235	
79 Karm	nello Williams	11	LG		6'0"	295	
77 Jama	ıri Bryant	12	RT		6'3"	265	
71 Marc	quis Whipple	11	RG		6'3"	305	
54 Dem	etrius Rouden	10	C		6'1"	245	
78 Isaia	h Switzer	12	RT		6'6"	295	
Defensive	starters						
# Name		Class	POS		HT	WT	
3 CJ Nev		11	SS		5′10″	186	
8 Cincer	e Johnson	11	LB		6'3"	230	
1 Jordor	n Johnson	11	С		5'6"	150	
5 Jamari	i Townsend `	12	Star		5′10"	171	
6 Aaron	Scales	11	С		5'7"	165	
32 John	ell George	12	DE		6'1"	225	
9 Di'Ma	rion Gill	12	LB		6'3"	230	
73 Jamii	r Perez	11	DT		6'4"	321	
52 Andr	e Carlton	12	DT		5'10"	245	
20 Isaial	n McCullum	12	FS		6'0"	165	
7 Kaylor	n Bailey	10	DE		6'1"	230	
	Special Teams						
	# Name		Class	POS		HT	WT
	3 JC Newell		11	Long S	-	5'10"	186
	88 Eniere Lemon 29 Cardale Scott		9 9	Punte Holde	-	6'1" 5'8"	195 155
	19 Jaylen Edwards		9	Kick R		5'6"	140
	•					-	-